HAMAMATSU

PHOTON IS OUR BUSINESS

HIGH SPEED COMPACT HPD (Hybrid Photo Detector) SERIES R10467U SERIES / R11322U-40 / H13223-40

FEATURES

High-speed response

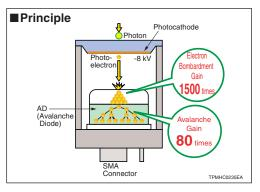
- •High time resolution
- High sensitivity
- Directly connects to the HPD power supply (R10467U-xx-01, R11322U-40-01, H13223-40)



Laser scanning microscope (Confocal / Two-photon)
 FCS (Fluorescence Correlation Spectroscopy)
 LIDAR (Light Detection and Ranging)
 TCSPC (Time-correlated Single Photon Counting)



Left: R10467U-40, Center: R11322U-40, Right: H13223-40



SPECIFICATIONS

GENERAL

Pa	rameter	R10467U-06	R11322U-40	R10467U-40 H13223-40	R10467U-50	Unit
Spectral response		220 to 650	300 to 720	300 to 720	380 to 890	nm
Photocathode	Material	Bialkali	GaAsP	GaAsP	GaAs	_
	Effective area	<i>\$</i> 6	φ5	φ3	φ3	mm
Window material		Synthetic silica	E	Borosilicate glass		_
Window type		Plano-concave	re Flat		_	
Operating ambient temp	erature		+15 to +35		°C	
Storage temperature			0 to +40		°C	

MAXIMUM RATINGS

Parameter	Value	Unit
Photocathode voltage	-8500	V
Avalanche diode (AD) reverse bias voltage	Vb -10 *1	V
Average photocathode current	200	pА

*1: Vb is the AD bias voltage at the leakage current 1 μ A. The voltage of Vb is from 300 V to 500 V.

SPECIFICATIONS (Typ.)

Parameter		Description / Value				Unit
Quantum efficiency		28 *4	45 ^{*5}	45 ^{*5}	14 *6	%
Gain *2		1.2 × 10 ⁵		—		
	Rise time	400				ps
Time response	Fall time	400				ps
	Width	600				ps
T.T.S. (Transit Time Spread) *3	FWHM	50	170	90	130	ps

*2: At the photocathode voltage of -8 kV and the AD bias voltage of Vb (breakdown voltage) -10 V.

*3: At the single photon state and the full illumination on photocathode, specified as FWHM (Full Width at Half Maximum).

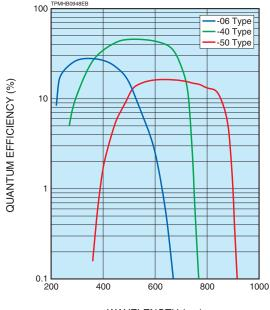
These valves include the jitter of the electronics about 30 ps.

*4: At 350 nm *5: At 500 nm *6: At 800 nm

Subject to local technical requirements and regulations, availability of products included in this promotional material may vary. Please consult with our sales office. Information furnished by HAMAMATSU is believed to be reliable. However, no responsibility is assumed for possible inaccuracies or omissions. Specifications are subject to change without notice. No patent rights are granted to any of the circuits described herein. ©2018 Hamamatsu Photonics K.K.

HIGH SPEED COMPACT HPD (Hybrid Photo Detector) SERIES R10467U SERIES / R11322U-40 / H13223-40

Figure 1: Quantum efficiency



WAVELENGTH (nm)

Figure 3: Gain

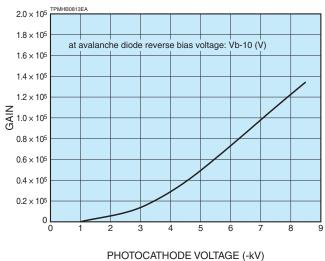


Figure 5: Dimensional outline (R10467 series, R11322U-40) (Unit: mm)

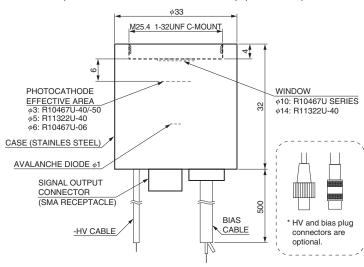


Figure 2: Output waveform (multi-photoelectron state)

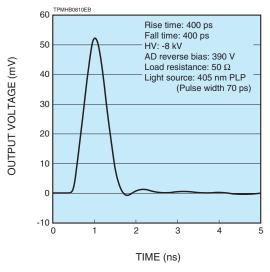


Figure 4: Breakdown voltage vs. temperature

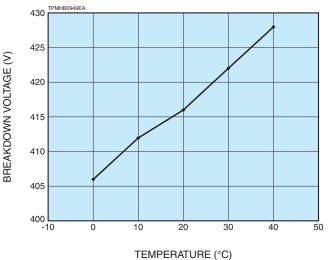
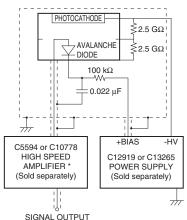


Figure 6: Block diagram (R10467U series, R11322U-40)



* HV and bias plug connectors (AMP P/N 830611, LEMO FFA.00.250.CTAC29) fitting each female connector on C12929 can be attached to the R10467U series /R11322U-40 on request as an option

/R11322U-40 on request as an option. The R10467U-xx-01 and R11322U-40-01 are equipped with these connectors.



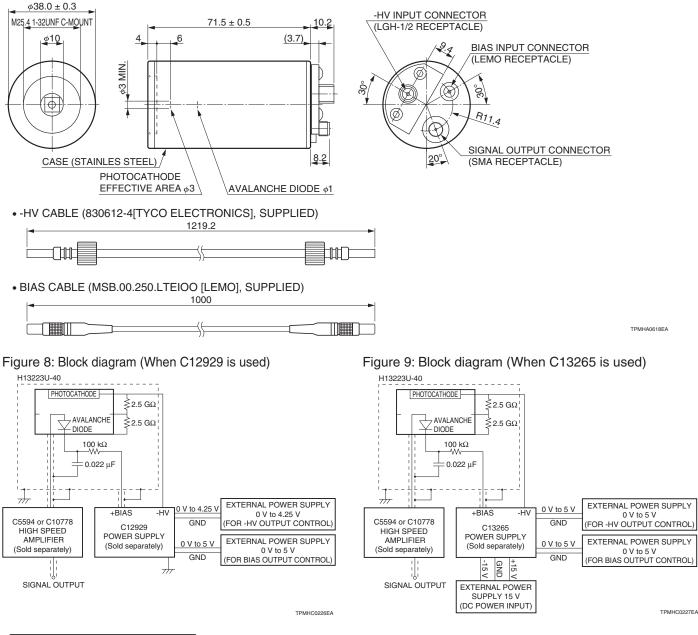


Figure 7: Dimensional outline (H13223-40) (Unit: mm)

RELATED PRODUCTS /

HIGH SPEED AMPLIFIER C5594 HIGH SPEED INVERTING AMPLIFIER C10778

SPECIFICATIONS

GENERAL

	C10778	C5594	Unit
	Inverting	Non-inverting	_
	350 kHz to 1.5 GHz ^(A)	50 kHz to 1.5 GHz $^{ m B}$	_
Min.	34 ©	34 [©]	dB
Тур.	37 [©]	36 [©]	dB
dance	50	50	Ω
	+7 to +12	+12 to +16	V dc
	Тур.	Inverting 350 kHz to 1.5 GHz ^(A) Min. 34 ^(C) Typ. 37 ^(C) dance 50	Inverting Non-inverting 350 kHz to 1.5 GHz ^(A) 50 kHz to 1.5 GHz ^(B) Min. 34 ^(C) 34 ^(D) Typ. 37 ^(C) 36 ^(D) dance 50 50

NOTE: (a) The upper and lower cutoff frequencies are defined as the points 3 dB below the average gain over the frequency range 350 kHz to 1.5 GHz.

^(B)The upper and lower cutoff frequencies are defined as the points 3 dB below the gain at 0.1 GHz.

©Frequency range of 350 kHz to 1.5 GHz DFrequency = 0.1 GHz





C5594

HIGH SPEED COMPACT HPD (Hybrid Photo Detector) SERIES R10467U SERIES / R11322U-40 / H13223-40

RELATED PRODUCTS /

High voltage power supply for HPD assembly C12929

The C12929 is a high voltage power supply unit for Hamamatsu R10467U/R11322U/H13223, Hybrid Photo-detector (HPD) series and its family products. The C12929 provides both photocathode high voltage and target avalanche diode reverse bias voltage which are required to operate HPDs.

For the photocathode high voltage, the C12929 can supply up to -8500 V and \pm 500 V for the avalanche diode reverse bias voltage. User can control these voltages by using switches on the front panel of C12929 ,and inputting control voltages to the remote control connector on the backside of the C12929.

DIODE BIAS VOLTAGE CONTROL

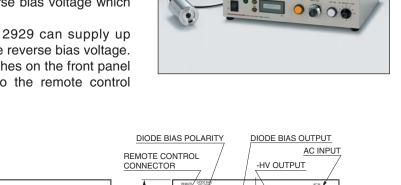
HV CONTROL

П

Dimensional outline (Unit: mm)

DIODE BIAS VOLTAGE

MONITOR



28

56

260

REAR VIEW

TACCA0340EA

52

High voltage power supply for HPD assembly C13265

30 32

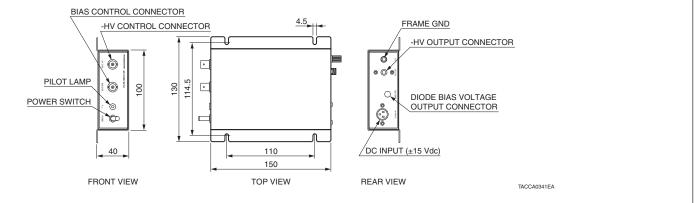
FRONT VIEW

The C13265 is a high voltage power supply for HPD. This is the original equipment manufacturing version. The C13265 provides both photocathode high voltage and target avalanche diode reverse bias voltage which are required to operate HPDs.

For the photocathode high voltage, the C13265 can supply up to -8500 V and +500 V for the avalanche diode reverse bias voltage. C13265 can not switch polarity of the output voltage for reverse bias voltage. User can control these voltages by inputting control voltages to the connector on the front panel of the C13265.



Dimensional outline (Unit: mm)



SIDE VIEW

HAMAMATSU PHOTONICS K.K. www.hamamatsu.com

HAMAMATSU PHOTONICS K.K., Electron Tube Division

314-5, Shimokanzo, Iwata City, Shizuoka Pref., 438-0193, Japan, Telephone: (81)539/62-5248, Fax: (81)539/62-2205

U.S.A.: Hamamatsu Corporation: 360 Foothill Road, Bridgewater, NJ 08807, U.S.A., Telephone: (1)908-231-0960, Fax: (1)908-231-1218 E-mail: usa@hamamatsu.com Germany: Hamamatsu Photonics Deutschland GmbH.: Arzbergerstr. 10, D-82211 Herrsching am Ammersee, Germany, Telephone: (49)8152-375-0, Fax: (49)8152-265-8 E-mail: info@hamamatsu.de France: Hamamatsu Photonics France S.A.R.L.: 19, Rue du Saule Trapu, Parc du Moulin de Massy, 91882 Massy Cedex, France, Telephone: (33)1 69 53 71 00, Fax: (33)1 69 53 71 10 E-mail: info@hamamatsu.de France: Hamamatsu Photonics Invited: 2 Howard Court,10 Tewin Road, Welwyn Garden City, Hertfordshire AL7 1BW, UK, Telephone: (44)1707-294888, Fax: (44)1707-325777 E-mail: info@hamamatsu.fr United Kingdom: Hamamatsu Photonics Norden AB: Torshamnsgatan 35 16440 Kista, Sweden, Telephone: (46)8-509 031 00, Fax: (46)8-509 031 01 E-mail: info@hamamatsu.se Italy: Hamamatsu Photonics Italia S.r.L: Strada della Moia, 1 int. 6, 20020 Arese (Milano), Italy, Telephone: (39)02-93 58 17 33, Fax: (39)02-93 58 17 41 E-mail: info@hamamatsu.em China: Hamamatsu Photonics Taiwan Co., Ltd: 1201 Tower B, Jiaming Center, 27 Dongsanhuan Beliu, Chaoyang District, 100020 Beijing, China, Telephone: (86)10-6586-6006, Fax: (86)10-6588-8066 E-mail: info@hamamatsu.com.cm Taiwan: Hamamatsu Photonics Taiwan Co., Ltd: 8F-3, No.158, Section2, Gongdao 5th Road, East District, Hsinchu, 300, Taiwan R.O.C. Telephone: (86)10-6580-006, Fax: (86)10-6588-8066 E-mail: info@hamamatsu.com.cm NOV. 2018 IP