

Features

- •Emission wavelength:4.53 μm (Typ.)
- Output power:20 mW (Min.)
- •Threshold current: 1.0 A (Max.)

Applications

•Trace gas analysis (N2O)



Outline

Quantum Cascade Lasers, using structures of SPC (Single Phonon-Continuum) depopulation and DFB (Distributed Feedback), emit CW (Continuous Wave) mid-IR laser under room temperature.

By controlling the chip's operating temperature through the Peltier element installed in the HHL package, it is possible to tune the emission wavelength without mode hopping while keeping longitudinal single mode operation.

■ Absolute and characteristics

 $T_{op(qcl)} = +20 \, ^{\circ}C$, unless otherwise specified.

Characteristics	Symbols	Ratings	Units
Forward current *1)	I _f	This product has individual difference.	Α
Forward voltage *1)	V_{f}	Confirm data sheet attached to a product *2)	V
Reverse voltage *1)	V_r	0.0	V
Change speed of forward current *3)	-	5	mA/s
TEC current (cooling mode) *4)	I _c	+3.7	Α
TEC current (heating mode) *4)	ic	-1.5	Α
TEC voltage	V _c	±13.0	V
Operating temperature (case) *5) *6)	$T_{op(c)}$	+10 to +60	°C
Operating temperature (QCL) *7)	$T_{op(qcl)}$	0 to +55	°C
Change speed of operating temperature *8)	-	10	°C/min
Storage temperature *5)	T_{stg}	-20 to +65	°C

^{*1)} Confirm data sheet attached to a product. Sensitive to electrical surges and instability. Reverse current/voltage cause damage in laser specifications and out of warranty.

Specifications (laser)

Characteristics	Symbols	Test conditions	Min.	Тур.	Max.	Units
Operating temperature (QCL) (2)	T _{op(qcl)}	K ⁽¹⁾ =2209 cm ⁻¹	+10	-	+50	°C
Spectral linewidth (3)	ΔK _L	K ⁽¹⁾ =2209 cm ⁻¹	-	-	0.2(4)	cm ⁻¹
Wavenumber tuning range (5)	ΔK_T	K ⁽¹⁾ =2209 cm ⁻¹	±1.0	-	-	cm ⁻¹
Radiant power	Фе	K ⁽¹⁾ =2209 cm ⁻¹	20	-	-	mW
Threshold current	I _{th}	T _{op(qcl)} =+20 °C	-	-	1.0	Α
Side mode suppression ratio	SMSR	T _{op(qcl)} =+20 °C	25(4)	-	-	dB

⁽¹⁾ K: Emission wavenumber (cm-1).

^{*2)} Necessary specifications of power supply : $I_f \ge 1.3 \text{ A}, V_f \ge 16 \text{ V}.$

^{*3)} Speed when changing the forward currrent (I_f).

^{*4)} Even if TEC current (le) is below the absolute maximum, insufficient heat dissipation from this product may cause damage in laser and TEC specifications and out of warranty. Especially there are possibilities of damage, degradation and less reliability when TEC is operated in heating mode since heated-up side (laser chip) is thermally isolated from case of package and ambience. Refer to schematic configuration in 3-2-4.

^{*5)} Avoid water condensation.

^{*6)} Temperatures of case (body) of HHL-package.

^{*7)} Temperatures of QC-laser when operated; should be monitored by the built-in thermistor for Top(qci).

^{*8)} Speed when changing the operation temperature $(T_{op(qcl)})$ controlled by the built-in TEC.

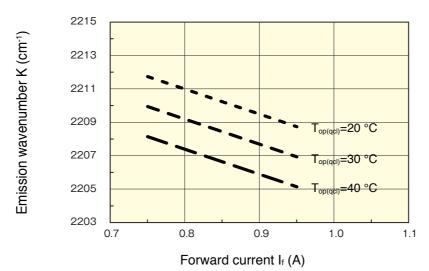
⁽²⁾ This product is able to emit the target wavenumber at a certain T_{op(qcl)} within the specified temperature range.

⁽³⁾ FWHM.

⁽⁴⁾ These values are limited by resolution and singnal-to-noise ratio of instrument when tested.

⁽⁵⁾ Continuously wavenumber scan range; Center of the tunability range is the emission wavenumber (K).

■Typical characteristics



Characteristics	Symbols	Conditions	Typical values
Temperature coefficient of wavenumber	δK_T	I _f = const.	-0.18 cm ⁻¹ /°C
Current coefficient of wavenumber	δK_{C}	T _{op(qcl)} = const.	-0.015 cm ⁻¹ /mA

TEC

Characteristics	Symbols	Test conditions	Specifications
Maximum temperature difference	ΔT_{max}	$T_h=27 ^{\circ}C$, in N_2 , $Q_c=0$, $I_c=+3.7 A$	>40 °C
Maximum heat pumping capacity	Q _{cmax}	$T_h= 27 {}^{\circ}\text{C}$, in N_2 , $I_c=+3.7 \text{A}$, $\Delta T=0$	>18 W
AC resistance	ACR	T _h =27 °C, I _c =0.1 mA, 1 kHz	2.0 Ω±0.4 Ω

Note) ΔT: Temperature difference

Q_c: Heat pumping capacity

Ic: TEC current

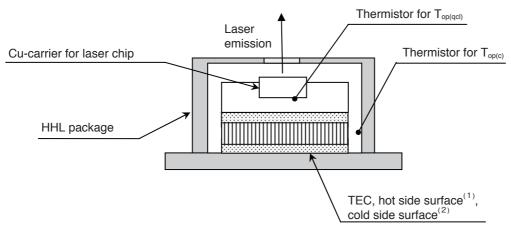
T_h: Temperature of TEC's hot side surface (TEC: cooling mode)

Thermistor

Characteristics	Symbols	Test conditions	Specifications
Resistance	R ₂₅	25 °C	10 kΩ±2.5 %
Beta value	В	0 °C / 100 °C	3450 K

Note) Same specifications for both thermisters of $T_{\text{op(qcl)}}$ and $T_{\text{op(e)}}$

■Thermistor configurations (schematic)



(1) : when TEC is operated in cooling mode.

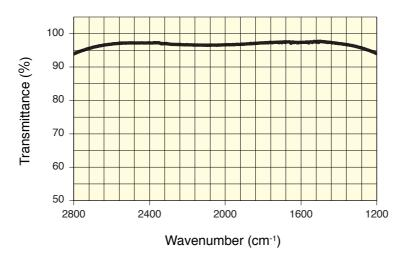
(2) : when TEC is operated in heating mode.

■Window of HHL package

Characteristics		Specifications	
Material		ZnSe, Plano-Plano	
Dimension	Clear aperture(1)	φ4,4 mm	
Dimension	Thickness	0.7 mm	
	Coating	BBAR, both surface	
Coating	Bandwidth	2500 cm ⁻¹ to 1250 cm ⁻¹	
Transmittance ⁽²⁾		> 96 %	

^{(1):} Mechanical aperture of HHL package.

■Typical transmittance curve of the window

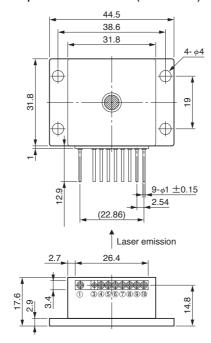


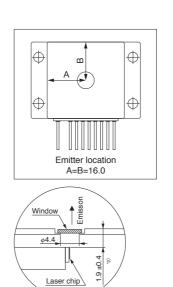
■ Necessary specifications of power supply for the laser (QCL)

Characteristics	Specifications	
Output current	≥1.3 A	
Output voltage	≥16 V	
Function	Surge protect	
Function	Constant current control	

^{(2):} Average in the bandwidth.

■ Dimensional outline and pin connection (unit:mm)





- *1) Tolerance is +/- 0.3 mm unless specified.
- *2) Edge of QCL chip and outside of the package.

Pin No. *3)	Function	Pin No. *3)	Function
1	TEC cathode (-)	7	QCL cathode (-)
3	N.C.	8	Thermistor, (T _{op(c)})
4	QCL anode (+)	9	Thermistor, (T _{op(c)})
5	Thermistor, (T _{op(qcl)})	10	TEC anode (+)
6	Thermistor, (T _{op(qcl)})	-	-

*3) Pin of ③ is electrically connected to the case; package body. Other all pins are floating to the case.

CLASS 3B LASER

Invisible Laser Radiation: Avoid Exposure to Beam

The Laser emits invisible laser radiation.
The instrument which used the LASER, operated under ordinary conditions, is classified as Class 3B according to the laser product classification code IEC 60825-1.
See IEC 60825-1 for more details and safety operation concerning the above countermeasures.



HAMAMATSU PHOTONICS K.K. www.hamamatsu.com

HAMAMATSU PHOTONICS K.K., Laser Promotion Division, Business Promotion G.

1-8-3, Shinmiyakoda, Kita-ku, Hamamatsu City, Shizuoka, 431-2103, Japan, Telephone: (81)53-484-1301, Fax: (81)53-484-1302, E-mail: sales-laser@lpd.hpk.co.jp

1-8-3, Sninmiyakoda, Kita-ku, Hamamatsu City, Snizuoka, 431-21U3, Japan, 1elepnone: (81)53-484-13U1, Fax: (81)53-484-13U2, E-mail: sales
U.S.A.: Hamamatsu Corporation: 360 Foothill Road, Bridgewater, NJ 08807, U.S.A., Telephone: (1908-231-0960, Fax: (1)908-231-1218 E-m
Germany: Hamamatsu Photonics Deutschland GmbH:. Arzbergerstr. 10, D-82211 Herrsching am Ammersee, Germany, Telephone: (49)8152-375-0,
France: Hamamatsu Photonics France S.A.R.L.: 19, Rue du Saule Trapu, Parc du Moulin de Massy, 91882 Massy Cedex, France, Telephone: (3
United Kingdom: Hamamatsu Photonics UL Limited: 2 Howard Court, 10 Tewin Road, Welwyn Road, Older (17), Hertfordshire ALT 18W, U.K. Telephone: (44)17
North Europe: Hamamatsu Photonics Norden AB: Torshamnsgatan 35 16440 Kista, Sweden, Telephone: (46)8-509 031 00, Fax: (46)8-509 031 01 E-m
Italy: Hamamatsu Photonics Italia S.r.l.: Strada della Moia, 1 int. 6, 20020 Arese (Milano), Italy, Telephone: (39)02-93 58 17 33, F
China: Hamamatsu Photonics (China) Co., Ltd.: 291 Tower S. Jaming Center, 27 Dongsanhuran Bellu, Chaoyang (bistric, 100020 Belign, P.R.China, Telephone: (86)10-6586-6006, Fax: (86)10-6586-2866 E-mail: hpc@hamamatsu.com.cn
Taiwan: Hamamatsu Photonics Taiwan Co., Ltd.: 8F-3, No.158, Section2, Gongdao 5th Road, East District, Hsinchu, 300, Taiwan R.O.C. Tel

MAR 2019